# Crossroads Quilt

#### Piecing Workshop with Tina Craig

Clean out your scrap drawers and bins! This popular scrap quilt design known as Arkansas Crossroads or Goodnight Irene is a great opportunity to practice precise ¼" seams. Learn to accurately piece stitch-and-flip corners. Go full-on scrappy or limit your palette to a few colors. There are lots of options with this versatile pattern.

### Supplies

Sewing machine, foot pedal and power cord
Featherweights are welcome!

Presser feet- bring all the feet for your machinea 1/4" foot is handy, but not mandatory

Size 80 or 90 topstitch needle, preferred

Neutral piecing thread

Rotary cutter with **sharp** blade

Small cutting mat- rotating mats are optional

4.5", 6" or 6.5" square ruler

Also bring a longer ruler (12" or 24") if you have
not finished cutting all the squares.



## Fabric Requirements

Fabric requiermtns are given for three sizes of quilts and various color layouts. You won't need the backing, batting and binding until later.

Don't panic about the number of scrappy squares required. Once you start cutting up your scraps, you'll get into a groove. If you don't have time to cut everything before class, try to cut a good number of 2.5" scrappy squares and 4.5" background squares.

Please cut as accurately as possible. For best results, press your scraps first using your favorite spray: starch, sizing, Best Press or vodka mixture. I'll be sending out a video link before class with more pressing tips.





©2024 Tina Craig seaside-stitches.com tinastitches@gmail.com


## Large Lap Quilt

64" X 80" **Scrappy** 

Cut (824) 2.5" squares cut from scraps or yardage Option: (16) fat quarters

Cut (192) 4.5" squares background (white): 3 yards Option: Can be cut from scrappy whites

Backing: 4 yards Binding: 5/8 yard Batting: twin size



# Large Baby Quilt

48" X 64"

#### **Controlled Scrappy**

Pinks: 1 yard total

Cut (144) 2.5" squares each

Yellows: 1/2 yard total

Cut (72) 2.5" squares each

Greens: 1.5 yard total

Cut (256) 2.5" squares


Background: 2 yards

Cut (120) 4.5" squares

For a full scrappy look, replace Pink, Yellow and Green with (472) 2.5" scrappy squares.

Binding: 1/2 yard Backing: 3 yards

Batting: twin size or at least 52" X 70"



## Small Baby Quilt

#### 48" X 48" Planned Colors

(4) Aquas: 1/4 yard each

Cut (39) 2.5" squares each

(4) Purples: 1/4 yard each

Cut (13) 2.5" squares each

Yellow: 1/4 yard

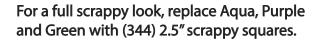
Cut (32) 2.5" squares

Green: 5/8 yard

Cut (104) 2.5" squares

Background: 1.75 yard

Cut (92) 2.5" squares



Binding: 1/2 yard

Backing: 3 yards (or 1.5 yd plus some scraps)

Batting: Crib size or at least 52" square

